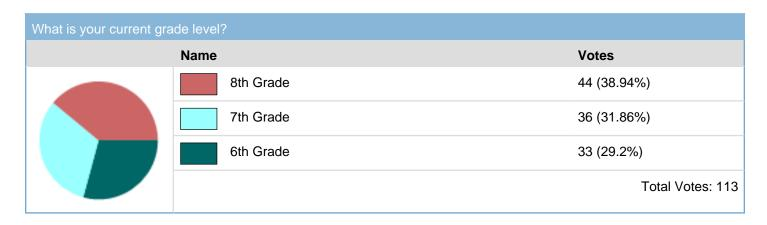


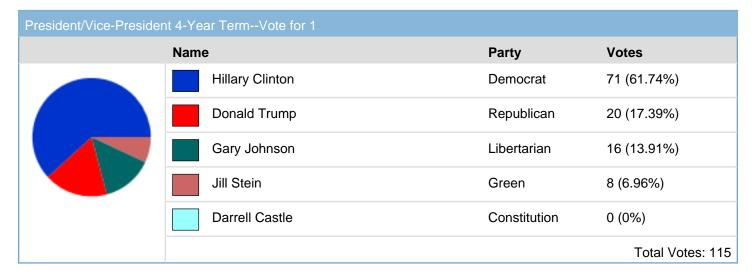
Kids Voting Missouri Presidential Election 2016 November 8, 2016 State of Missouri



2016-Brentwood/6-12th grade Results

Report Generated: 11/11/2016 2:00 PM MST





United States Senator (6-Year Term) Vote for 1				
	Name	Party	Votes	
	Jason Kander	Democrat	61 (53.98%)	
	Johnathan McFarland	Green	23 (20.35%)	
	Roy Blunt	Republican	15 (13.27%)	
	Jonathan Dine	Libertarian	13 (11.5%)	
	Fred Ryman	Constitution	1 (0.88%)	
			Total Votes: 113	

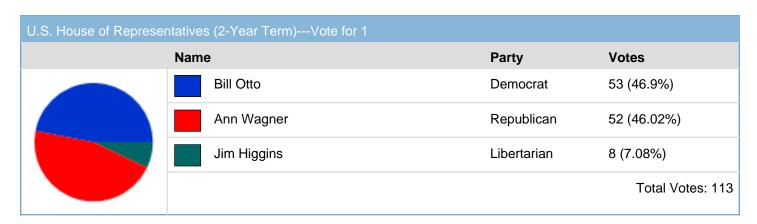
Governor (4 -Year Term)Vote for 1			
	Name	Party	Votes
	Chris Koster	Democrat	56 (49.56%)
	Eric Greitens	Republican	30 (26.55%)
	Cisse W. Spragins	Libertarian	17 (15.04%)
	Lester (Les) Benton Turilli, Jr.	Independent	9 (7.96%)
	Don Fitz	Green	1 (0.88%)
			Total Votes: 113

Lt. Governor 4-Year TermVote for 1				
	Name	Party	Votes	
	Russ Carnahan	Democrat	46 (40.35%)	
	Mike Parson	Republican	36 (31.58%)	
	Steven R. Hedrick	Libertarian	18 (15.79%)	
	Jennifer Leach	Green	14 (12.28%)	
			Total Votes: 114	

MO Attorney General/4-Year Term: Vote for 1				
	Name	Party	Votes	
	Teresa Hensley	Democrat	73 (64.6%)	
	Josh Hawley	Republican	40 (35.4%)	
			Total Votes: 113	

Mo Secretary of State: 4-Year Term/Vote for 1				
	Name	Party	Votes	
	Robin Smith	Democrat	70 (61.4%)	
	John (Jay) Ashcroft	Republican	20 (17.54%)	
	Chris Morrill	Libertarian	18 (15.79%)	
	Julia Carlson	Green	6 (5.26%)	
			Total Votes: 114	

State Treasurer 4-Year Term: Vote for 1			
	Name	Party	Votes
	Judy Baker	Democrat	63 (55.75%)
	Eric Schmitt	Republican	28 (24.78%)
	Sean O'Toole	Libertarian	19 (16.81%)
	Carol Hexem	Green	3 (2.65%)
			Total Votes: 113



MO State Senator: 4-Year Term-Vote for 1				
	Name	Party	Votes	
	Scott Sifton	Democrat	82 (72.57%)	
	Randy Jotte	Republican	31 (27.43%)	
			Total Votes: 113	

MO State Representative: 2-Year Term/Vote for 1 in YOUR District				
	Name	Votes		
	State Rep District 87-Stacey Newman (Democrat)	51 (46.36%)		
	State Rep District 83-Gina Mitten (Democrat)	39 (35.45%)		
	State Rep District 83-Andrew Bolin (Libertarian)	20 (18.18%)		
		Total Votes: 110		

MO Constitutional Amendments			
Name	Yes Votes	No Votes	Total
Constitutional Amendment 2	84 (75%)	28 (25%)	112
Constitutional Amendment 6	79 (69.91%)	34 (30.09%)	113

St. Louis County-Proposition S			
Name	Yes Votes	No Votes	Total
Prop S	57 (50.44%)	56 (49.56%)	113